# **Cascades Home Screen**

The Home Screen contains 5 navigation sections to access all the Functionality of Cascades.



- 1 The **Menu** also allows for access to
  - Admin which is for the use of the System Administrator.
  - Management function which is subject to permission settings



2 A different **Motivational Quote** will display every time you access Cascades. Motivational Quotes are centrally controlled by Avitus.

You can mail us at <a href="mailto:cascades@avitus.co.za">cascades@avitus.co.za</a> should you have any inspirational quotes you wish to be added.

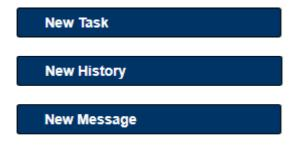
We will confirm the Quote and acknowledge your contribution

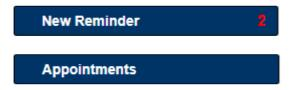


Help Files are available at almost every level in Cascades

### 3 Quick Access Activation Buttons

Click the relevant button to access the required function.





**4** The Buttons also serve as Notifications Buttons.

A number within a Button will indicate that you have Items requiring action.

Notifications consist of the following

Tasks New Tasks allocated to you by another Assignee

History Tasks requiring Follow-up

Messages New or unattended Messages from other Assignees or a Contact

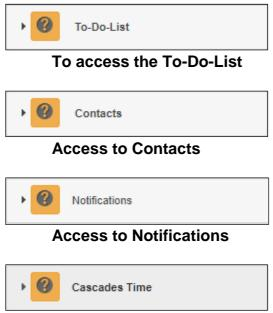
Reminders Items you need to be reminded of



The Notifications Button is the total of all Notifications.

You need to click the Notifications Button to access Notifications

### 5 There are 4 Accordion Menu Bars



**Access to Time Sheets** 

Click on the Help Icon to obtain help for the selected Function

Click in the middle of any Accordion Menu Bar to Close and/or Open the Menu Function.

# **System Administration**

### - Admin

The system allows for the creation of more than one Administrator.

Admin controls the following

- Company Setup
- Creation of Cloud Folders and Files
- Creation of Task Groups and Task Activities
- Contact Categories
- Regions
- Assignee Groups, Assignees and their Permissions
- Time Sheet Permissions
- Alerts
- Time Tracking

# System Administration

## Management

The system allows for the creation of more than one Administrator.

Access to System Management is subject to Permission Settings which should generally, only be granted to Assignees at Supervisory level.

Management allows for

